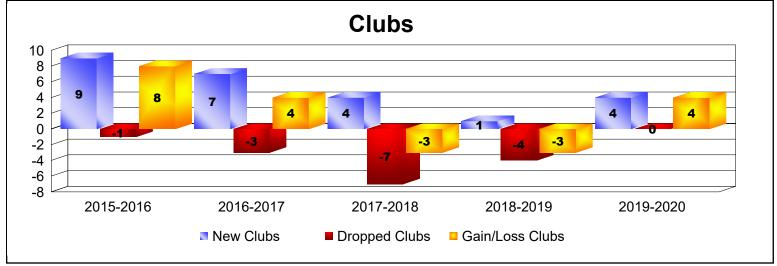
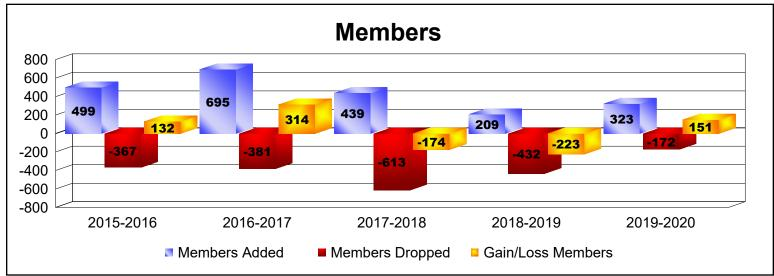
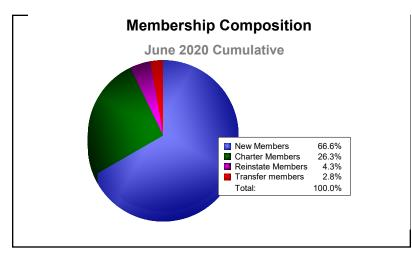
District B 4

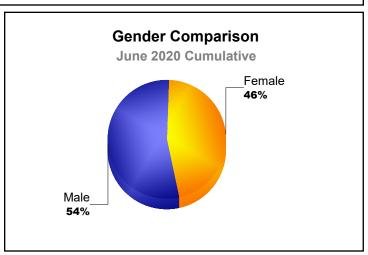
As of June 2020 Cumulative

Year	New Clubs	Dropped Clubs	Gain/ Loss Clubs	New Members	Charter Members	Reinstate Members	Transfer Members	Total Member Added	Total Members Dropped	Gain/ Loss Members
2015-2016	9	-1	8	216	249	27	7	499	-367	132
2016-2017	7	-3	4	511	162	22	0	695	-381	314
2017-2018	4	-7	-3	294	113	24	8	439	-613	-174
2018-2019	1	-4	-3	161	40	0	8	209	-432	-223
2019-2020	4	0	4	215	85	14	9	323	-172	151
Average	5	-3	2	279	130	17	6	433	-393	40









MBR0065 Page 1 of 1 7/7/2020 3:39:35AM